

७८। कुल'र्सेट्स'कु'र्घर'र्द्रमात्रस'म्विस'र्देग'यदे'ह्रे'न।।

NATIONAL CENTRE FOR HYDROLOGY AND METEOROLOGY THIMPHU: BHUTAN





01 April 2022

Extended Range Prediction for Bhutan

Background

Extended Range Prediction (ERP) for Bhutan is prepared with the support from the Indian Meteorological Department (IMD), Government of India. The model used for the system is CFSv2 coupled model (Atmospheric and Ocean model) which runs once every week (Wednesday), with the 16 Ensemble Members at the horizontal resolution of around 25 km, and the products are made available the next day (Thursday). Therefore, the ERP products for Bhutan will be generated every Friday. ERP for Bhutan is carried out for two climate variables, rainfall and temperature.

Generally, the forecast output is produced on a weekly basis for a period of a month for both the variables. The current products available from NCHM are on pilot basis which needs further studies and validation with the ground observations until the product is fully operationalized.



७८। मुल'र्सेट्र सुन्धुन्द्र न्यावस'या विस'रेया'यते हो पा।

NATIONAL CENTRE FOR HYDROLOGY AND METEOROLOGY THIMPHU: BHUTAN



"Centre of Excellence in Hydrology, Meteorology and Cryosphere Science and Services"

Observed weather over last week

Most of the stations across the country showed a decrease in maximum temperature and an increase in minimum temperature from the second half of the week. Light to moderate rain was observed over the northern region, moderate to heavy rain was observed over the isolated areas of the southern region and the rest of the region observed light rain during the last week. The table below shows the observed rain and temperature data from the regional meteorological stations during last week.

Station	Parameter	24 Mar	25 Mar	26 Mar	27 Mar	28 Mar	29 Mar	30 Mar
Babesa	Tmax (°C)	20.5	18.0	19.0	20.5	18.0	19.5	18.5
	Tmin (°C)	6.5	7.0	6.0	6.5	9.5	9.0	10.5
	Rain (mm)	1.8	0.0	0.0	0.0	0.0	0.0	1.0
Dagana	Tmax (°C)	26.0	25.0	24.0	24.0	19.5	22.5	20.5
	Tmin (°C)	13.5	14.0	11.5	14.0	14.5	14.0	15.0
	Rain (mm)	0.8	1.2	1.4	0.0	0.0	0.0	0.0
Chamkhar	Tmax (°C)	16.5	14.0	15.0	19.5	14.5	17.0	17.5
	Tmin (°C)	8.0	7.0	7.0	6.5	8.0	8.0	9.5
	Rain (mm)	1.1	3.1	0.0	0.0	0.0	0.0	0.1
Deothang	Tmax (°C)	28.0	25.0	25.0	24.0	22.0	22.5	21.0
	Tmin (°C)	20.0	17.0	18.0	18.0	18.0	16.0	18.0
	Rain (mm)	0.2	7.8	0.2	0.8	0.0	2.6	10.6
Gasa	Tmax (°C)	10.5	6.0	9.5	17.0	14.0	12.5	12.5
	Tmin (°C)	3.5	4.0	4.0	1.5	3.5	6.5	6.5
	Rain (mm)	14.5	3.6	0.0	0.0	4.8	2.6	0.0



७८०। क्रुयः प्रेंद्रशस्य सुद्धद्द्द्द्रः वाष्ट्रस्य विश्वः देवाः प्रदेः स्ट्रेः वा।

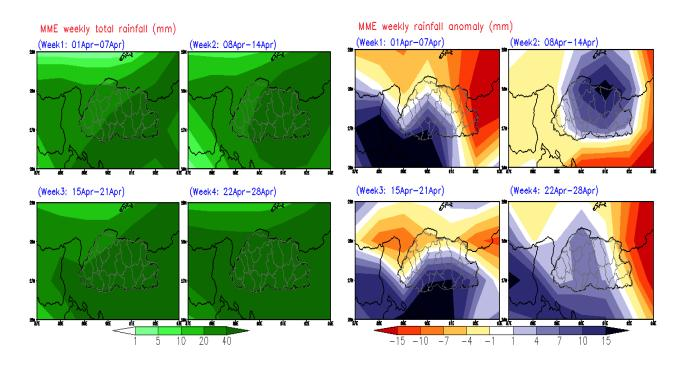
NATIONAL CENTRE FOR HYDROLOGY AND METEOROLOGY THIMPHU: BHUTAN





Weekly forecast for Bhutan

1. Rainfall Prediction



Week 1 (01 April - 07 April)

Below normal rainfall is expected across the western, northern and eastern region while the remaining region can expect above normal rainfall.

Week 2 (08 April - 14 April)

Above normal rainfall is expected across the region.

Week 3 (15 April - 21 April)

The western and northern region can observe below normal rainfall however above normal rainfall is expected across the remaining region.

Week 4 (22 April - 28 April)

Above normal rainfall is expected throughout the region.



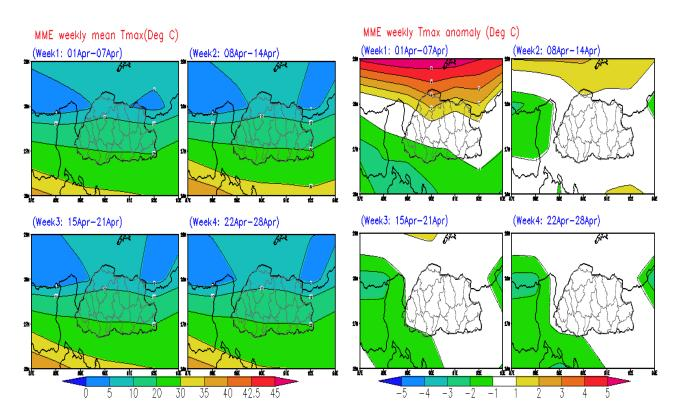
७०।। मुल'र्सेर्स'सुन्धन्द्रान्यम्स मानिस'र्रमापते हो न।।

NATIONAL CENTRE FOR HYDROLOGY AND METEOROLOGY THIMPHU: BHUTAN





2. Maximum Temperature Prediction



Week 1 (01 April - 07 April)

Above normal maximum temperature is expected across the northern region, below normal maximum temperature across the southern region and the rest of the region can expect normal maximum temperature.

Week 2 (08 April - 14 April), Week 3 (15 April - 21 April) and Week 4 (22 April - 28 April) Normal maximum temperature is expected across the country.



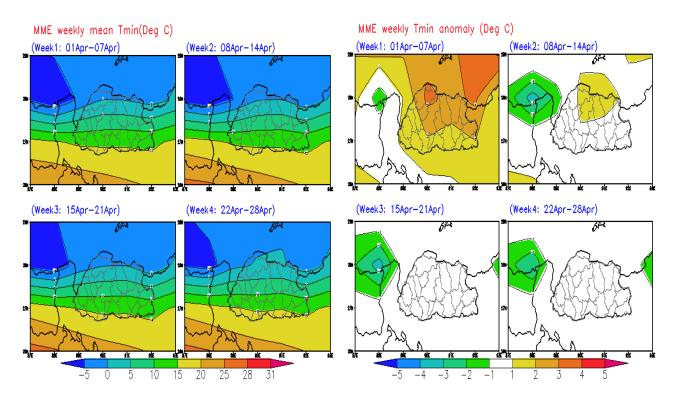
७७।। मुल'र्धेर्स्र'सुर्द्धर्द्द्द्द्व्यवस्य मिन्न'र्देश स्यापित्र'र्द्धे पा।

NATIONAL CENTRE FOR HYDROLOGY AND METEOROLOGY THIMPHU: BHUTAN





3. Minimum Temperature Prediction



Week 1 (01 April - 07 April)

Above normal minimum temperature is expected across the region.

Week 2 (08 April - 14 April)

The northern and upper parts of the central region can observe above normal minimum temperature and the remaining region can observe normal minimum temperature.

Week 3 (15 April - 21 April) and Week 4 (22 April - 28 April)

Normal minimum temperature is expected across the country.

Summary

- The rainfall is likely to be above normal for all the weeks.
- The maximum temperature is likely to be normal for all the weeks.
- The minimum temperature is likely to be above normal for the first week and normal for the remaining weeks.



७८। मुल'र्सेट्र सुन्धुन्द्र न्यावस'या विस'रेया'यते हो पा।

NATIONAL CENTRE FOR HYDROLOGY AND METEOROLOGY THIMPHU: BHUTAN



"Centre of Excellence in Hydrology, Meteorology and Cryosphere Science and Services"

Classification of rainfall for 24 Hours

No rainfall	0.0 mm		
Very light rainfall	0.1 to 0.9 mm		
Light rainfall	1.0 to 10.0 mm		
Moderate rainfall	11.0 to 30.0 mm		
Heavy rainfall	31.0 to 70.0 mm		
Very heavy rainfall	71.0 to 150.0 mm		
Extremely heavy rainfall	Equal or more than 151.0 mm		